# STITCH & PEOPLE.

### PRINT-IT-YOURSELF DESIGN JOURNAL





Various sizes of graph paper for all your design needs, with 8.5" x 11" paper dimensions.

# STITCH PEOPLE'S CHARACTER DESIGN TEMPLATE

For your reference and easy, printable access, this is the original *Do-It-Yourself Stitch People* Character Design Template. The graph paper is 7 squares per inch — twice as big as a character will appear on size 14 Aida fabric.

To print only the original Character Design Template, specify PAGE 3 in the print settings.

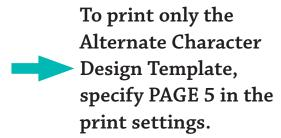
WORKS WITH OUR TRACEABLE STITCH PEOPLE CHARACTER TEMPLATES!


# MY STITCH PEOPLE DESIGNS

CHARACTER NAME:				
CHARACTER DIMEN	SIONS:			
HAIR STYLE:				
CLOTHING STYLE:				
ACCESSORIES:				
COLOR CHOICES:				

# ALTERNATE CHARACTER DESIGN TEMPLATE

The following character design template is similar to the original, but is catered to tracking your floss needs and other design notes, as opposed to tracking corresponding design "coordinates" from the book. There is room for four character designs; either four separate characters or four versions of the same character, as shown in the small template image to the right.





WORKS WITH OUR TRACEABLE STITCH PEOPLE CHARACTER TEMPLATES!

OLIADA	OTED	NIANE C	DIMENIA	NAME
CHARA	CIER	NAMES	DIMENS	SIONS

GRID SIZE: 70 SQ X 30 SQ, DARK LINES EVERY 10 SQUARES

COLOR NAME	<b>FLOSS NUMBER</b>						
COLOR NAME	FE033 NOMBER						
					-		+
		_					
							$\Box$
		-					
							+++
						+++	
		-				+++	+
		_					
		-					
		-					
						++++	
		-				++++	
						++++	+
NO'	TES						
		-					
		-				++++	+
						++++	
						++++	+
		-				+	
						$\perp \perp \perp \perp$	$\perp$
		_					
	TCH PEOPLE						
⊌ZUZZ 5111	$\cup$ $\sqcap$ $\vdash$ $\vdash$ $\cup$ $\vdash$ $\vdash$ $\vdash$ $\vdash$						

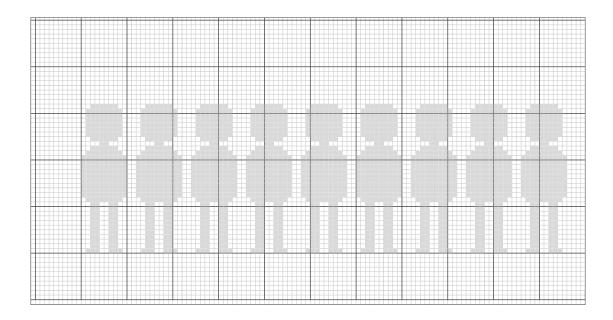
#### SIZE 11 GRAPH PAPER

The following graph paper has 11 squares per inch. If you plan to use size 11 Aida fabric, this graph paper will show your design true to the size of what it will be when cross-stitched.



To print only the size 11 graph paper, specify PAGE 7 in the print settings.

### THE EXAMPLE BELOW SHOWS HOW MANY ADULT-SIZED FIGURES CAN FIT ON THE SIZE 11 GRAPH PAPER



THE REFERENCE FIGURES IN THE EXAMPLE ARE 10 SQUARES WIDE AND 32 SQUARES TALL.

STITCH PEOPLE.

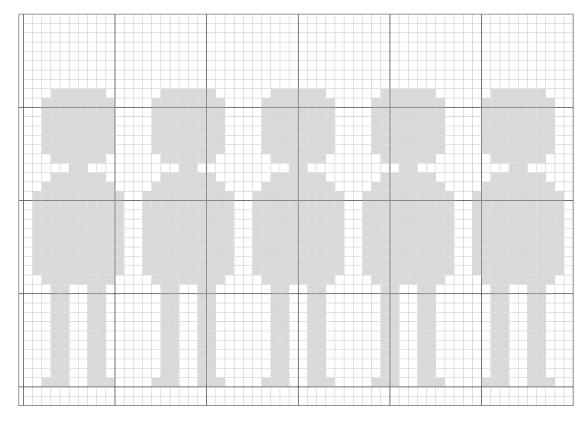
# 2X-SCALE SIZE 11 GRAPH PAPER

The following graph paper has 11 squares per every two inches for greater visibility as you design. If you plan on using size 11 Aida fabric, this graph paper will show your designs at 2x the actual cross-stitched size.




To print only the 2x-scale size 11 graph paper, specify PAGE 9 in the print settings.

# THE EXAMPLE BELOW SHOWS HOW MANY ADULT-SIZED FIGURES CAN FIT ON 2X SIZE 11 GRAPH PAPER



THE REFERENCE FIGURES IN THE EXAMPLE ARE 10 SQUARES WIDE AND 32 SQUARES TALL.

STITCH  $\bigcirc$  PEOPLE.



SIZE 11 2X-SCALE GRAPH PAPER: 11 SQUARES PER TWO INCHES, THICK LINES EVERY 10 SQUARES FOR EASY COUNTING

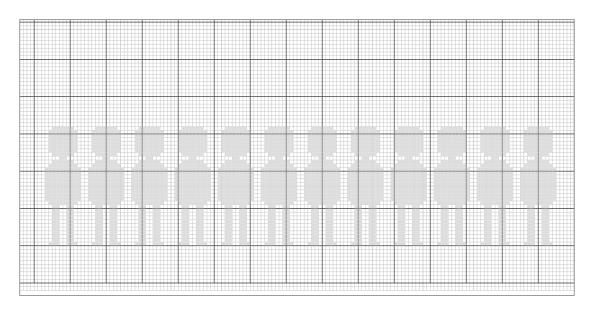
#### SIZE 14 GRAPH PAPER

The following graph paper has 14 squares per inch. If you plan to use size 14 Aida fabric, this graph paper will show your design true to the actual cross-stitched size. This graph is extremely small — you may have better success working with the double-size 14 graph paper or the slightly larger size 11 graph paper for an easier design experience.




To print only the size 14 graph paper, specify PAGE 11 in the print settings.

# THE EXAMPLE BELOW SHOWS HOW MANY ADULT-SIZED FIGURES CAN FIT ON SIZE 14 GRAPH PAPER



THE REFERENCE FIGURES IN THE EXAMPLE ARE 10 SQUARES WIDE AND 32 SQUARES TALL.





SIZE 14 GRAPH PAPER: 14 SQUARES PER INCH, THICK LINES EVERY 10 SQUARES FOR EASY COUNTING

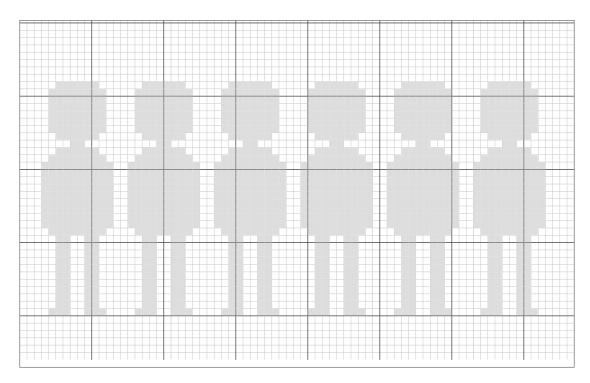
# 2X-SCALE SIZE 14 GRAPH PAPER

The following graph paper has 14 squares per every two inches. If you plan to use size 14 Aida fabric, this graph paper will show your design at 2x the actual cross-stitched size.




To print only the 2x -scale size 14 graph paper, specify PAGE 13 in the print settings.

# THE EXAMPLE BELOW SHOWS HOW MANY ADULT-SIZED FIGURES CAN FIT ON 2X-SCALE SIZE 14 GRAPH PAPER



THE REFERENCE FIGURES IN THE EXAMPLE ARE 10 SQUARES WIDE AND 32 SQUARES TALL.

STITCH PEOPLE.



SIZE 14 2X-SCALE GRAPH PAPER: 14 SQUARES PER TWO INCHES, THICK LINES EVERY 10 SQUARES FOR EASY COUNTING


#### LARGER GRAPH PAPERS

The following pages have two graph paper sizes: 10 and 5, which have 10 squares per inch and 5 squares per inch, respectively. Both have thick lines every 10 squares for easy counting.

- To print only size 10 graph paper, specify PAGE 15 in the print settings.
- To print only size 5 graph paper, specify PAGE 16 in the print settings.


THE EXAMPLE BELOW SHOWS HOW MANY ADULT-SIZED FIGURES CAN FIT ON SIZE 10 GRAPH PAPER

THE EXAMPLE BELOW SHOWS HOW MANY ADULT-SIZED FIGURES CAN FIT ON SIZE 5 GRAPH PAPER




THE REFERENCE FIGURES IN THE EXAMPLES ARE 10 SQUARES WIDE AND 32 SQUARES TALL.

STITCH PEOPLE.



SIZE 10 GRAPH PAPER: 10 SQUARES PER INCH, THICK LINES EVERY 10 SQUARES FOR EASY COUNTING



SIZE 5 GRAPH PAPER: 5 SQUARES PER INCH, THICK LINES EVERY 10 SQUARES FOR EASY COUNTING